# AFS-700 LED Followspot

The AFS-700 LED follow spot is a lightweight, 780 Watt white LED manual follow spot that is packed with a powerful feature set at an affordable price. This compact luminaire weighs under 40 pounds (17 kg.) and is a purpose built multi-performance LED follow spot. The AFS-700 LED follow spot follows the traditions of Altman Lighting while introducing several new key features to this performance luminaire.

The AFS-700 LED follow spot's compact, extruded aluminum design allows for discrete luminaire placement while offering powerful light output at distances over 200 feet (60 meters). Offering a motorized - DMX or locally controlled - precision zoom system that delivers a 7° to 13° beam spread. In addition to the motorized zoom, the AFS-700 LED follow spot combines automated beam control with the manual movement of a traditional follow

Each AFS-700 LED follow spot includes a on-board controller, allowing for simple button press color control and fade pot control of intensity, strobe, color correction (CTO), iris, focus, and zoom. Each of these features can be controlled from either the AFS-700 controller or via DMX. Add the additional front-end accessory holder to house a number of after-market accessories such as an external color boomerang, top hat, or concentric rings for added beam shaping or color functionality.



AFS700 LED FOLLOWSPOT

#### Product Features:

spot.

- 7600K white LED engine
- 7° to 13° motorized precision zoom system
- DMX or locally controlled:

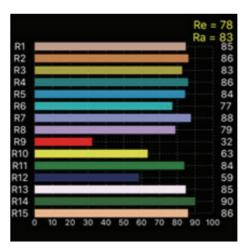
   Intensity (dimming)
   Motorized focus and zoom
   Touch button color selection
   Half tone (split) color selection
   CTO Wheel offering 5600K, 4500K and 3200K
   Iris
   Strobe
  - LED on / off
- Discrete feature lock out system
- 100 to 240 VAC 50/60Hz operation with PowerCON input only
- Color Wheel with 7 colors + Split; Red (Flame Red), Green (Moss Green), Magenta (Light Pink), Yellow (Soft Golden Amber), Blue (Booster Blue), Orange (Light Amber), Violet (Light Lavender).

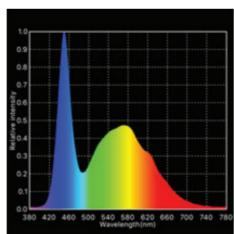
- DMX 5-pin input and output/through
- Compatible with DMX 512 protocols (note, the AFS-700 is not an RDM-enabled luminaire)
- Local and multi-luminaire operation (no DMX needed)
- On-board, simple-to-use user control interface (control panel detachable)
- Includes folding tripod stand (polished aluminum finish)
- · Luminaire comes in black finish
- Compact, lightweight design Fixture only: 38.3 lbs (17.4 kg) / Tripod only: 12 lbs (5.5 kg)



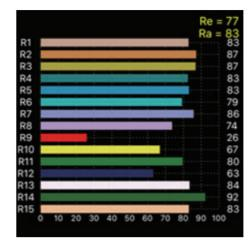
### AFS700 Photometrics

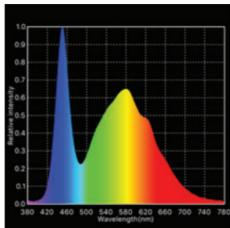
AFS-700 LED FOLLOW SPOT PHOTOMETRIC SCORE CARD - 7600K (native)				
CCT	7634K			
DUV	-0.0091			
CRI (Ra)	83			
CQS	75			
TLCI (Qa)	61.2			
TM-30-15 rf	77			
TM-30-15 rg	98			





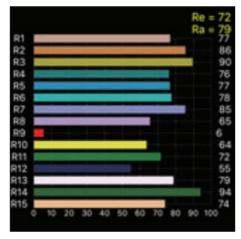
PHOTOMETRIC SCORE CARD - CTO WHEEL POSITION 1				
CCT	5455K			
DUV	-0.0102			
CRI (Ra)	83			
CQS	75			
TLCI (Qa)	59.8			
TM-30-15 rf	77			
TM-30-15 rg	98			

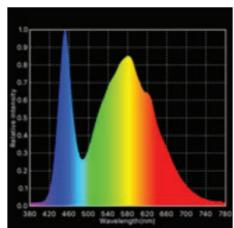




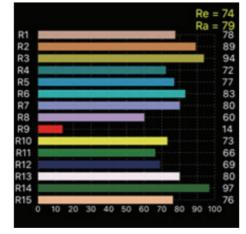
### AFS700 Photometrics

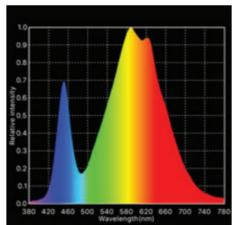
AFS-700 LED FOLLOW SPOT PHOTOMETRIC SCORE CARD - CTO WHEEL POSITION 2					
ССТ	4657K				
DUV	-0.0039				
CRI (Ra)	79				
CQS	75				
TLCI (Qa)	57.2				
TM-30-15 rf	77				
TM-30-15 rg	95				





PHOTOMETRIC SCORE CARD - CTO WHEEL POSITION 3				
CCT	3055K			
DUV	-0.0120			
CRI (Ra)	79			
CQS	74			
TLCI (Qa)	54.4			
TM-30-15 rf	74			
TM-30-15 rg	99			





AFS700 Photometrics

AFS-700 LED Follow Spot at 7° (sharp focus) Delivered beam lumens: 13,925

Throw Distance	50' (15.24m)	75' (22.86m)	100' (30.48m)	125' (38.1m)	150' (45.72m)	175' (53.34m)	200' (60.96m)
	(	( )	,	, ,	, ,	(0000)	, ,
Field Diameter (feet)	6.0	9.17	12.23	15.29	18.35	21.41	24.47
Field Diameter (meters)	1.83	2.80	3.73	4.66	5.59	6.53	7.46
Illuminance (FC)	552.0	245.3	138.0	88.3	61.3	45.1	34.5
Illuminance (LUX)	5941.7	2640.7	1485.4	950.7	660.2	485.0	371.4

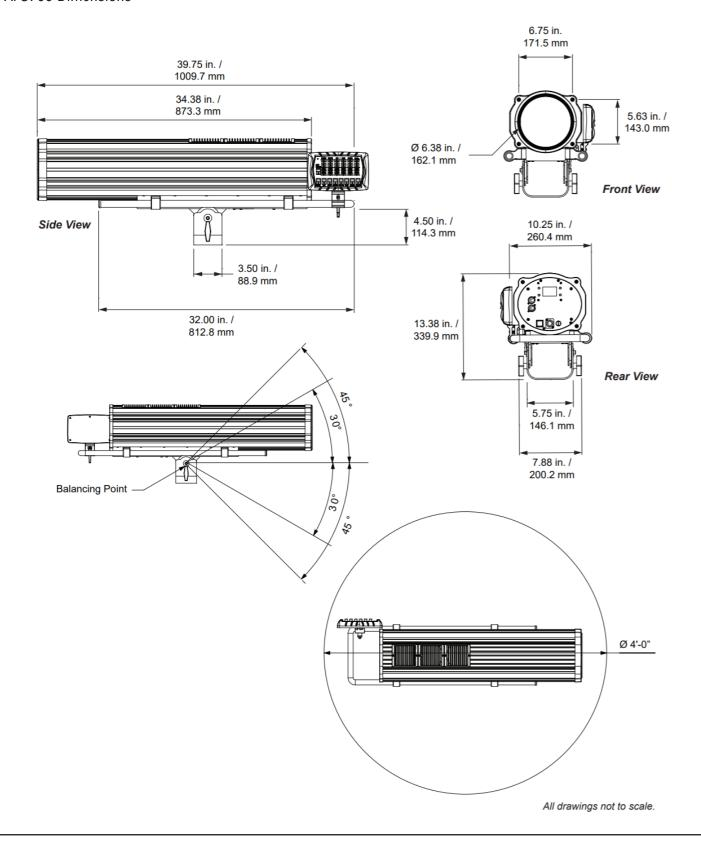
AFS-700 LED Follow Spot at 13° (sharp focus) Delivered beam lumens: 10,099

Throw Distance	50' (15.24m)	75' (22.86m)	100' (30.48m)	125' (38.1m)	150' (45.72m)	175' (53.34m)	200' (60.96m)
Field Diameter (feet)	12.2	18.42	24.56	30.7	36.84	42.97	45.57
Field Diameter (meters)	3.71	5.61	7.49	9.36	11.23	13.10	13.89
Illuminance (FC)	122.9	54.6	30.7	19.7	13.7	10.0	7.7
Illuminance (LUX)	1322.9	587.9	330.7	211.7	147.0	108.0	82.7

Note: Photometrics data on this page taken with 7600K native white LED output (no CTO or color).

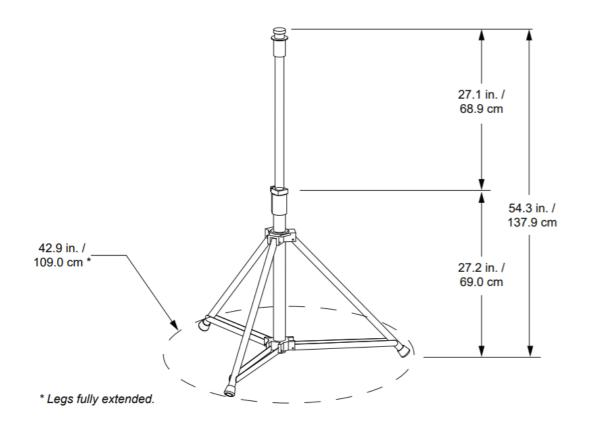


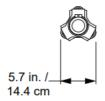
### AFS700 Dimensions






### AFS500 Tripod Dimensions







## Specifications

**Housing:** Extruded and die-cast aluminum

construction.

**Materials:** Corrosion-resistant materials and

hardware

**Control:** DMX-512A network or local control

via AFS-500 Control Panel (not RDM

enabled)

**Light Engine:** 778 Watt Cool White Array (7600K) **Beam Lumens:** Refer to photometric performance

pages

Beam Angle 7° to 13°

**Rated LED Life:** LED arrays are rated for > 50,000

hours of operation

**Input Voltage:** 100 to 240 VAC, 50/60 Hz

**Current Draw:** 6.48 A at 120VAC / 3.38A at 230VAC

**Fuse:** T5A, 250V

Quiescent Load: Fans on, Lamp off - 0.51A at 120VAC

(61.2 Watts)

**Environment:** 0 to 45 degrees C (32 to 113 de-

grees F) with humidity of 5%-95%

(non-condensing)

**Cooling:** Active Fan Cooling: 28dBa (in idle)

fans will increase in conjunction with

light output up to 37dBa

Weight: Fixture only: 25.5 lbs (11.5 kg)

Tripod only: 12 lbs (5.5 kg)

Color: Black

**Compliance:** cETLus listed and CE marked for

indoor use

**Connectors:** Two 5-pin DMX connectors (one input,

one output / through)

DMX Channels: 8

Strobe Rate: 1 to 20 Hz

Warranty: Five (5) years and one (1) day
Support: Supported for the life of the product

# **Ordering Information**

AFS-700-B

\*Fixture with AFS-700 control panel and tripod stand (AFS-TP). AC power input cable sold separately

### **Accessories**

PCL-BARE-12-25 PowerCON (blue) to bare end, 25-foot (7.62)

m) 20A power input cable

PCL-PBG-12-25 PowerCON (blue) to Edison Male, 25-foot

(7.62 m) 20A power input cable

**PCL-BARE-12-5** PowerCON (blue) to bare end, 5-foot (1.5 m)

20A power input cable

PCL-2P&G-12-5 PowerCON (blue) to Stage Pin Male, 5-foot

(1.5 m) 20A power input cable

PCL-PBG-12-5 PowerCON (blue) to Edison Male, 5-foot (1.5

m) 20A power input cable

PCL-TLG-12-5 PowerCON (blue) to L5-20P Twist Lock Male.

5-foot (1.5 m) 20A power input cable

**AFS-ACCFF** Altman Follow Spot Accessory Face Frame.

7.5 in. x 7.5 in. color filter front end accessory slot (fits AFS-700 or AFS-500 follow

spots)

**AFS-ECB** Altman Follow Spot Accessory, external color

boomerang (up to 6 colors - requires

AFS-ACCFF)

AFS-700 6 pound counter weight for use with

AFS-700-CW6 the AFS-ECB. Note: One (1) of the AFS-700-

CW6's are recommended for balancing the

unit when utilizing the AFS-ECB

AFS-700 3 pound counter weight for use with

**AFS-700-CW3** the AFS-ECB. Note: Two(2) of the AFS-700-

CW3's are recommended for balancing the

unit when utilizing the AFS-ECB

AFS-700 rear mounted handle/counterweight

AFS-700-BH for use with the AFS-ECB

AFS-700 side mount handle can be mounted

**AFS-700-HNDL** anywhere on the frame rail. Side mount han-

dle mounts perpendicular to the frame rail.

AFS-TP AFS-700 Tripod Stand

AFS-TP-CS Caster kit for AFS Tripod Stand (Set of 3

Casters)

Note: Accepts standard 7.5-inch accessories in the optional front end accessory holder part number AFS-ACCFF. Accessories and accessory holder sold separately..