ENTERTAINMENT LIGHTING

PROFILE LIGHTING

PHX LVD LED ZOOM

The 15°-35° and 30°-55° PHX LVD LED Zoom are state of the art luminaires in function, style, and efficiency. These profiles have been designed and engineered with a number of innovative details and features enhancing versatility and efficiency without sacrificing performance.

This makes the PHX LVD ideal for use in concert halls, recording studios, small venues or wherever ambient noise is a concern. Under Mains Dim Control these Units can plug directly into a theatrical phase cut dimmers whether they are forward or reverse phase, and are specially designed to replicate the smooth dimming curve of their incandescent counter part.

A 360° rotating barrel help keep your keep the artistic part of your fixtures focus intact and easy to attain, with virtually no light leak. The aesthetic appearance and ergonomically designed function controls only add to the appeal.



PHXLVD - 30-55 Degree Zoom

Product Features:

- 360-degree rotating barrel
- Heat resistant Plano-Convex lensing
- Die-cast aluminum and sheet metal fabrication
- Color frame, C-Clamp, Safety Cable
- Available standard in Black or White
- Positive locking double-clutch fixture body
- Wide accessory slot with sliding cover for motorized pattern devices or optional iris
- Yoke made from rigid flat steel with dual locking handles, two mounting positions and indexed tilt angle markings
- 27.15 lbs. (12.34 kg.)

- PSE listed (IP20 Rated for indoor use)
- Assembled in the USA
- Five (5) year and one (1) day warranty
- No cost technical support for the life of your product





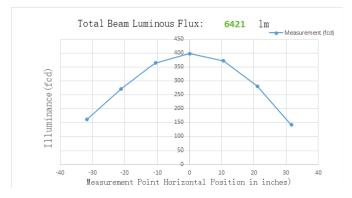
ENTERTAINMENT LIGHTING

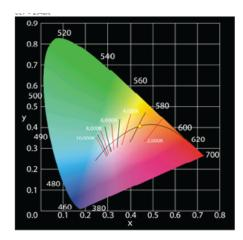
PROFILE LIGHTING


Photometric Performance - PHX LVD Luminaires (at Full Intensity)

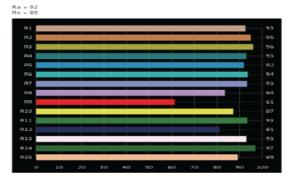
Note that it is a 26° unit similar to what you have on the fixed beam

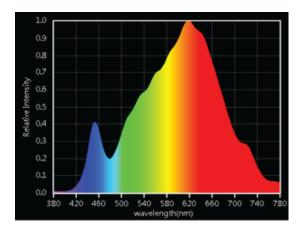
Throw Distance (d)	10'	15'	20'	25'	30'	40'	50'
	3m"	4.6m"	6m"	7.6m"	9m"	12.2m"	15.2m"
Beam Size Diameter	4.55'	6.83'	9.10'	11.38'	13.65'	18.20'	22.75'
	1.38m"	2.08m"	2.77m"	3.46m"	4.16m"	5.54m"	6.93m''
Illuminance = fc	479	212	119	76	53	29	19
(Illuminance = lux)	(5155)	(2291)	(1280)	(818)	(570)	(312)	(204)











Parameter	Value
ССТ	3021 K
Duv	-0.0040
CRI (Ra)(R1~R8)	94
CRI (Re) (R1-R15)	93
CQS	93
TLCI(Qa)	94
GAI	63
TM-30-15 Rf	87
TM-30-15 Rg	96



ENTERTAINMENT LIGHTING

Specifications

Materials:	Corrosion-resistant materials and hardware
Control:	Mains Dimmable
Light Engine:	LED Array-Available in 3000K, 5000K
Beam Lumens:	See photometrics
CRI:	>93
CQS:	88
TM-30-15 Rf (3k):	89
TM-30-15 Rg (3k):	99
Rated LED Life:	Array rating >50,000 hours to L70
Input Voltage:	100-240 VAC 50/60 Hz (internal dip
	switch setting for 230 VAC dimming
	curve)
Watts:	200
Current Draw:	1.66A at 120VAC / 0.86A at 230VAC
LED Engine Cooling:	Active Cooling at <19 dBA
Environment:	0 - 40°C (32 - 104°F) with humidity of
	5-95% non-condensing)
Weight:	25.5 lbs. (12.81 kgs.)
Body Color:	Black or White
Compliance:	PSE Compliance
Warranty:	Five (5) years and One (1) day
Support:	Supported Forever - free phone and
	online tech support for the life of your product.

Note: There are many aftermarket accessories for Altman Lighting products available through third-party suppliers. When considering these aftermarket accessories, we suggest that you consult with your Altman Regional Sales Manager beforehand regarding capability and effects on product performance.

IMPORTANT! Do not connect more than four (4) luminaires to the same dimmer. Connecting more than four luminaires to the same dimmer will result in undesired low-end dimmer response. Note: dimmer must be sized appropriately to handle the luminaire load.

Ordering Information PHXLVD-(LED ARRAY)-(LENS TYPE)-(FINISH COLOR)

•	, ,		·
Model	PHXLVD (PHX LVD 200W	/ LED Zoom Profile)	
LED Array:	(3000K), 5K (5000K)		
Lens Type:	15Z (15°-35° zoom) or 3	0Z (30°-55° zoom)	
Body Color:	Black (B) or White (W)		

Note: Each unit ordered includes a 7-1/2" x 7-1/2" Color Frame (6-CFB), C-Clamp (510), 36" Black Safety Cable (SC-36-BK),

Accessories

6-CFB	Color Frame, 7-1/2" x 6-1/2"
510	Malleable Iron Pipe Clamp
510-HD	Heavy Duty Malleable Iron Pipe Clamp
SC-36-BK	36" Black Safety Cable with Spring Clamp
6-DN	7-1/2" x 7-1/2" Donut, Black with 3" Hole
PDII	Phoenix Drop In Iris
PHX-PHGSA	A Size Steel Pattern Holder (100mm OD /
	75mm IA)
PHX-PHGSB	B Size Steel Pattern Holder (86mm OD
	/64.5mm IA)
PHX-PHGSB-GLS	B Size Glass Pattern Holder (82mm OD /
	64.5mm IA)
PHX-PHGS86-GLS	,
	64.5mm IA)
PHX-PHISB	B Size Steel Pattern Holder (86mm OD /
	64.5mm IA) for Iris Slot
PHX-PHISA-GLS	A Size Glass Pattern Holder (100mm OD /
	75mm IA) for Iris Slot
PHX-PHISB-GLS	B Size Glass Pattern Holder (82mm OD /
	64.5mm IA) for Iris Slot
PHX-PHIS86-GLS	B Size Glass Pattern Holder (86mm OD /
	64.5mm IA) for Iris Slot
PCL-PBG-12-*	5' 20A PowerCON with Parallel Blade U
	Ground (Edison)
PCL-2P&G-12-5-*	5' 20A PowerCON with 2P&G Stage Pin
	Connector, Male
PCL-TLG-12-5-*	5' 20A PowerCON with L5-20P Twist Locking
r ol-112-12-3-	Ground Connector, Male
PCL-BARE-12-5-*	5' 20A PowerCON with Bare End Lead
FUL-DARE-12-0-	J ZUA FUWEIUUN WILLI DALE EIN LEAU



Altman Lighting 1400 East 66th Avenue

+1 303 500-7072 sales@altmanlighting.com Denver, CO 80229 USA support@altmanlighting.com 08 June 2022 © 2022 Altman Stage Lighting, Inc. All specifications, descriptions, information, design, etc. contained in this document are subject to change without prior notice. All rights reserved. 49-0209