### PEAK FOLLOWSPOTS

## **AFS-500 LED FOLLOWSPOT**

The AFS-500 LED follow spot is a lightweight, 490 Watt white LED man ual follow spot that is packed with a powerful feature set at an affordable price. This manually operated, compact luminaire weighs under 26 pounds (11.5 kg.) and is a purpose built multi-performance LED follow spot. The AFS-500 LED follow spot follows the traditions of Altman Lighting while introducing several new key features to this performance luminaire.

The AFS-500 LED follow spot's compact, extruded aluminum design allows for discrete luminaire placement while offering powerful light output at distances over 150 feet (45 meters). Offering a locally controlled preci sion zoom and lens focus system that delivers a 7° to 13° beam spread. Each AFS-500 LED follow spot includes a on-board controller, allowing for simple button press color control and fade pot control of intensity, strobe, color correction (CTO), and iris. Each of these features can be controlled from either the AFS-500 controller or via DMX.

Add the additional front-end accessory holder to house a number of after-market accessories such as an external color boomerang, top hat, or concentric rings for added beam shaping or color functionality.



AFS-500 LED FOLLOWSPOT

#### **Product Features:**

- 11808K native white LED engine
- Over 10,800 lumens
- 7° to 13° manual precision zoom system
- DMX or locally controlled:

Intensity(dimming)

Touch button color selection

Half tone (split) color selection

CTO Wheel offering 7500K, 6000K, and 4200K

Iris

Strobe

LED on / off

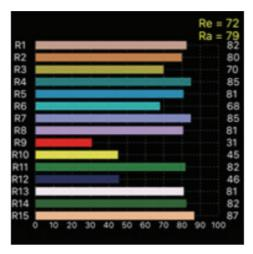
- 18-facet motorized iris input and through configuration
- 100 to 240 VAC 50/60Hz operation with PowerCON input only
- Color Wheel with 5 colors + Split; Red (Flame Red), Green (Moss Green), Amber (Soft Golden Amber), Blue (Booster Blue), and Light Amber

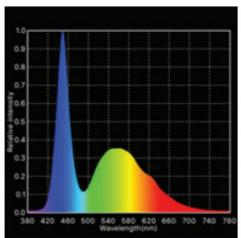
- DMX 5-pin input and output/through
- Compatible with DMX 512 protocols (note, the AFS-500 is not an RDM-enabled luminaire)
- Local luminaire operation (no DMX needed)
- On-board, simple-to-use user control interface
- Includes folding tripod stand Black
- Luminaire comes in black finish
- Compact, lightweight design Fixture: 25.5 lbs (11.5 kg) / Tripod:
   12 lbs (5.5 kg)
- Five (5) year and one (1) day warranty
- No cost technical support for the life of your product



#### AFS500 Photometrics

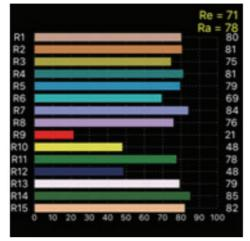
AFS-500 LED FOLLOW SPOT PHOTOMETRIC SCORE CARD - NATIVE OUTPUT				
CCT	11808K			
DUV	-0.0118			
CRI (Ra)	79			
CQS	69			
TLCI (Qa)	46.5			
TM-30-15 rf	69			
TM-30-15 rg	96			

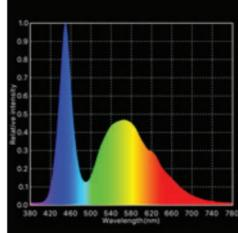




#### AFS-500 LED FOLLOW SPOT PHOTOMETRIC SCORE CARD -CTO WHEEL POSITION 1

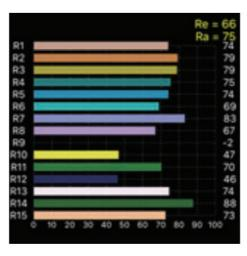
CCT	7415K
DUV	-0.0104
CRI (Ra)	78
CQS	69
TLCI (Qa)	48.6
TM-30-15 rf	70
TM-30-15 rg	96

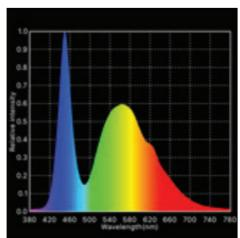




#### AFS500 Photometrics

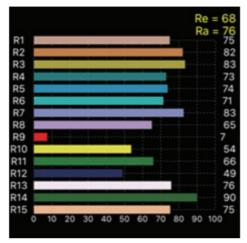
AFS-500 LED FOLLOW SPOT PHOTOMETRIC SCORE CARD - CTO WHEEL POSITION 2				
CCT	6040K			
DUV	-0.0038			
CRI (Ra)	75			
CQS	69			
TLCI (Qa)	48.6			
TM-30-15 rf	70			
TM-30-15 rg	95			

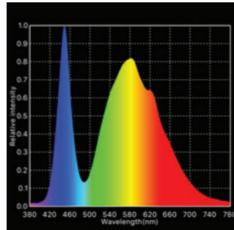




PHOTOMETRIC SCORE CARD - CTO WHEEL POSITION 3				
CCT	4234K			
DUV	-0.0115			
CRI (Ra)	76			
CQS	69			
TLCI (Qa)	45.4			
TM-30-15 rf	69			
TM 20 15 rg	0.7			

AES-500 LED FOLLOW SPOT





AFS500 Photometrics

AFS-500 LED Follow Spot at 7° (sharp focus)

Delivered beam lumens: 10,820

Throw Distance	40' (12.19m)	50' (15.24m)	75' (22.86m)	100' (30.48m)	125' (38.1m)	150' (45.72m)	175' (53.34m)
Field Diameter (feet)	4.19	6.6	9.83	13.11	16.39	19.66	22.94
Field Diameter (meters)	1.28	2.01	3.00	4.00	5.00	5.99	6.99
Illuminance (FC)	596.0	381.0	169.3	95.3	61.0	42.3	31.1
Illuminance (LUX)	6415.3	4101.0	1822.7	1025.3	656.2	455.7	334.8

AFS-500 LED Follow Spot at 13° (sharp focus)

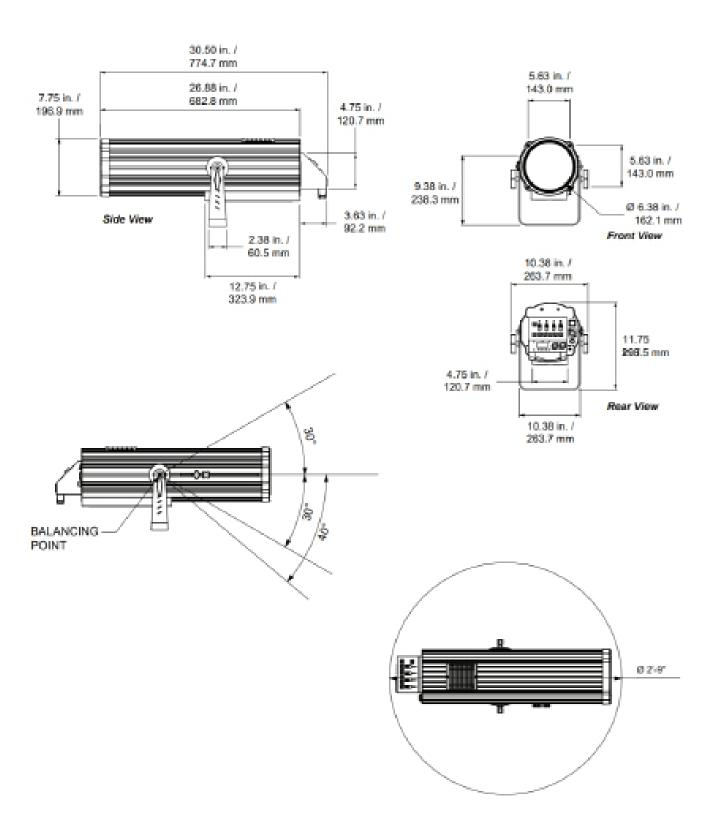
Delivered beam lumens: 9,001

Throw Distance	40' (12.19m)	50' (15.24m)	75' (22.86m)	100' (30.48m)	125' (38.1m)	150' (45.72m)	175' (53.34m)
Field Diameter (feet)	9.11	10.6	15.77	21.02	26.28	31.53	36.79
Field Diameter (meters)	2.78	3.23	4.81	6.41	8.01	9.61	11.21
Illuminance (FC)	207.8	133.0	59.1	33.3	21.3	14.8	10.9
Illuminance (LUX)	2236.9	1431.6	636.3	357.9	229.1	159.1	116.9

Note: Photometrics data on this page taken with 11808K native white LED output (no CTO or color).

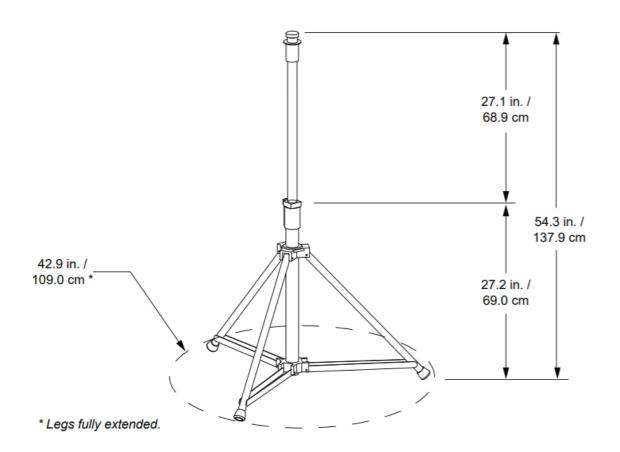


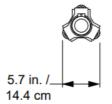
#### AFS500 Dimensions

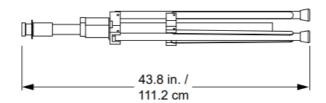




## AFS500 Tripod Dimensions









# Specifications

**Housing:** Extruded and die-cast aluminum

construction.

**Materials:** Corrosion-resistant materials and

hardware

**Control:** DMX-512A network or local control

via AFS-500 Control Panel (not RDM

enabled)

**Light Engine:** 490 Watt Cool White Array (11808K) **Beam Lumens:** Refer to photometric performance

pages

**Beam Angle** 7 - 14 degrees

**Rated LED Life:** LED arrays are rated for > 50,000

hours of operation to 70% intensity

**Input Voltage:** 100 to 240 VAC, 50/60 Hz

Current Draw: 4.08 A at 120VAC / 2.13A at 230VAC Quiescent Load: Fans on, Lamp off - 0.39A at 120VAC

(46.8 Watts)

**Cooling:** Active fan colling

Environment: 0 to 45 degrees C (32 to 113 de-

grees F) with humidity of 5%-95%

(non-condensing)

Weight: Fixture only: 25.5 lbs (11.5 kg)

Tripod only: 12 lbs (5.5 kg)

Color: Black

**Compliance:** cETLus listed and CE marked for

indoor use

**Connectors:** Two 5-pin DMX connectors (one input,

one output / through)

**DMX Channels:** 6

Strobe Rate: 1 to 20 Hz

Warranty: Five (5) years and one (1) day
Support: Supported for the life of the product

# **Ordering Information**

AFS-500-B

\*Fixture with AFS-500 control panel and tripod stand (AFS-TP). AC power input cable sold separately

## Accessories

PCL-BARE-12-25 PowerCON (blue) to bare end, 25-foot (7.62)

m) 20A power input cable

PCL-PBG-12-25 PowerCON (blue) to Edison Male, 25-foot

(7.62 m) 20A power input cable

**PCL-BARE-12-5** PowerCON (blue) to bare end, 5-foot (1.5 m)

20A power input cable

PCL-2P&G-12-5 PowerCON (blue) to Stage Pin Male, 5-foot

(1.5 m) 20A power input cable

PCL-PBG-12-5 PowerCON (blue) to Edison Male, 5-foot (1.5

m) 20A power input cable

PCL-TLG-12-5 PowerCON (blue) to L5-20P Twist Lock Male.

5-foot (1.5 m) 20A power input cable

**AFS-ACCFF** Altman Follow Spot Accessory Face Frame.

7.5 in. x 7.5 in. color filter front end accessory slot (fits AFS-700 or AFS-500 follow

spots)

**AFS-ECB** Altman Follow Spot Accessory, external color

boomerang (up to 6 colors - requires

AFS-ACCFF)

**AFS-TP** AFS Tripod Stand

**AFS-TP-CS** Caster kit for AFS Tripod Stand (Set of 3)

Casters)

Note: Accepts standard 7.5-inch accessories in the optional front end accessory holder part number AFS-ACCFF. Accessories and accessory holder sold separately..

